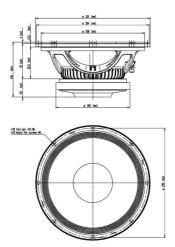


### Altavoces LF - 12.0 Inches

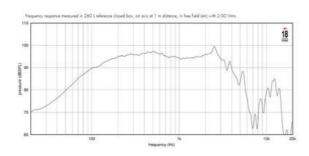


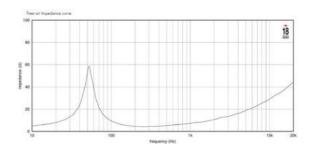


- 97 dB SPL 1W / 1m average sensitivity
- 75 mm (3 in) Interleaved Sandwich Voice coil (ISV)
- 1200 W program power handling
- Long excursion, linear travel suspension design
- Weather protected cone and plates for outdoor use
- Generous low frequency output make it suitable for 2-way systems and subwoofer applications

The 12W750 meets the specific market requirement for a loudspeaker which combines the excellent linearity, good efficiency and high power handling of the 15W750 model but in a 12 inch (300mm) chassis for use in more compact systems. It is primarily intended for application in compact reflex and band-pass enclosures but can also be used for horn loaded configurations. The curvilinear paper cone has been made from a special high strength woodpulp designed to achieve the best possible linearity within its intended frequency range and to control bell-mode resonances around the cone circumference. The cone is carried by an unusually deep profile, triple roll suspension made from a polycotton material which is more resistant to aging and fatigue than traditional cotton-based ones. The 75 mm (3 inch) diameter aluminum voice coil employs the Interleaved Sandwich Voice coil (ISV) technology, in which a high strength fiberglas former carries windings on both the outer and inner surfaces to achieve a mass balanced coil. This results in an extremely linear motor assembly with a reduced tendency for eccentric behavior when driven hard. The magnetic structure has been optimized using FEACAD resource to maximize the flux density in the voice coil gap. Voice coil cooling has been achieved by incorporating airways between the chassis back plate and the top plate of the magnet, allowing heated air from the voice coil and gap to be channeled away and dissipated by the chassis basket. Due to the increasing use of audio systems at outdoor events, the ability to perform in adverse weather conditions or in high-humidity areas is an essential feature of the 12W750. This has been achieved using an exclusive cone and magnet plate treatment process which increases resistance to corrosion and renders the cone water repellent.

# Altavoces LF - 12.0 Inches





## **ESPECIFICACIÓN**

Diámetro nominal	300 mm (in)
Impedancia nominal	4 Ω
Impedancia minima	4.1 Ω
Manejo de potencia nominal	600 W
Manejo de potencia continua	1200 W
Sensibilidad	97.0 dB
Rango de frecuencia	50 - 4600 Hz
Diámetro de la bobina	75 mm (3.0 in)
Material de la bobina	aluminum
Profundidad del devanado	19.0 mm (0.75 in)
profundidad magnética	10.0 mm (0.39 in)

#### **DISEÑO**

Recinto recomendado	60.0 dm <sup>3</sup> (2.12 ft <sup>3</sup> )
Sintonía recomendada	65 Hz

#### **PARÁMETROS**

Frecuencia de resonancia	55 Hz
Re	3.4 Ω
Qes	0.28
Qms	5.0
Qts	0.27
Vas	58.0 dm <sup>3</sup> (2.05 ft <sup>3</sup> )
Sd	531.0 cm <sup>2</sup> (82.31 in <sup>2</sup> )
ηο	3.2 %
Xmax	7.0 mm
Excursión máxima	7.0 mm
Mms	58.0 g
BI	15.5 Txm
Le	0.56 mH
EBP	196 Hz

# INFORMACIÓN DE MONTAJE Y ENVÍO

Diámetro total	310 mm (12.2 in)
Diámetro de circunferencia de	
	295 mm (11.61 in)
Diámetro de la perforación en	el baffle
	280.0 mm (11.02 in)
Profundidad	148 mm (5.83 in)
Espesor del reborde y junta	11 mm (0.43 in)
Peso neto	7.5 kg (16.53 lb)
Peso del envío	8.3 kg (18.3 lb)
Caja de envío	
332 x 332 x 184 mm	(13.07x13.07x7.24 in)