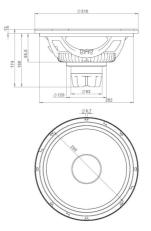




LF drivers - 12.0 Inches





- 98.5 dB SPL 1W / 1m average sensitivity
- 64 mm (2.5 in) Dual voice coil
- 500 W AES power handling
- Extremely balanced BL shape for maximum SPL
- Optimized thermal conductivity
- Maximum linearity and inductance symmetry for extended mid-band clarity
- Ideal for two-ways and line array applications

The dual gap family is now complete with the NTLW2500 (2.5" voice coil) speaker platform.

The 12NTLW2500 represents the latest 18sound technology for high quality, low distortion applications. The Dual Gap technology comes directly from the Tetracoil motor structure and uses the same concept to maximize its benefits in terms of thermal dissipation and Bl symmetry to a wider frequency band, making the 12NTLW2500 the perfect component both as a woofer and a midbass, in a perfect power/weight ratio.

The brand new Neo Dual gap motor linearizes inductance and minimizes heating and power compression thanks to the high coil surface that makes heat exchange twice as efficient than with standard single coil drivers.

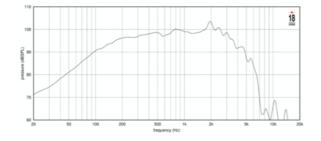
The perfect balance we reached between the motor and the ultra linear M-roll suspension allows both very high excursion and extreme precision in the mid band with the lowest intermodulation distortion in the professional market.

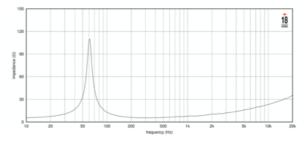
This features, together with its extreme low weight (only 3.6 Kg) make the 12NTLW2500 the perfect component for highest quality line arrays and two/three way systems, thanks also to its 1000 watts power handling capabilities which put the NTLW2500 above the average performances of 3" voice coils traditional speakers.



12NTLW2500 8Ω

LF drivers - 12.0 Inches





SPECIFICATIONS

Ω 8
5.5 Ω
500 W
1000 W
98.5 dB
55 - 4500 Hz
64 mm (2.5 in)
19.7 mm (0.78 in)
9.0 mm (0.35 in)

DESIGN

Surround Shape	M-roll
Cone Shape	Curvilinear
Magnet Material	Neo
Woofer Cone Treatment	Weather protected
Recommended Enclosure	35.0 dm ³ (1.24 ft ³)
Recommended Tuning	65 Hz
Woofer Cone Treatment Recommended Enclosure	Weather protected 35.0 dm ³ (1.24 ft ³)

PARAMETERS⁴

Resonance Frequency	60 Hz
Re	5.0 Ω
Qes	0.39
Qms	8.4
Qts	0.38
Vas	45.0 dm ³ (1.59 ft ³)
Sd	531.0 cm ² (82.31 in ²)
ηο	2.4 %
Xmax	7.6 mm
Xvar	8.0 mm
Mms	62.0 g
BI	17.4 Txm
Le	0.44 mH
EBP	153 Hz

MOUNTING AND SHIPPING INFO

Overall Diameter	310 mm (12.2 in)
Bolt Circle Diameter	295 mm (11.61 in)
Baffle Cutout Diameter	283.0 mm (11.14 in)
Depth	175 mm (6.89 in)
Flange and Gasket Thickness	13 mm (0.51 in)
Net Weight	3.6 kg (7.94 lb)

1. 2 hours test made with continuous pink noise signal within the range Fs-10Fs. Power calculated on rated minimum impedance. Loudspeaker in free air.

- 2. Power on Continuous Program is defined as 3 dB greater than the Nominal rating.
- 3. Applied RMS Voltage is set to 2.83 V for 8 ohms Nominal Impedance.
- 4. Thiele-Small parameters are measured after a high level 20 Hz sine wave preconditioning test.